## ।। ओ३म्।।

# D.A.V.CENTENARY PUBLIC SCHOOL ,JIND **HOLIDAYS' HOMEWORK (2019-20) CLASS: III**

# **SUBJECT:-ENGLISH**

- 1. Read the chapter of Unit-1 (Pages- 1 to 30) of 'My English Reader Book'
- 2. Learn Que/Ans, Exercise, Word Meaning of Unit-1 of 'My English Reader Book.
- 3. Revise Unit-1, 2 (Pages 1 to 16) of 'English Practice Book'.
- 4. Learn Paragraph on 'My B.day Gift' (Page 75 of English Practice Book).
- 5. Learn Application for sick leave. (Done in English Notebook)
- 6. Read at least 2 English story books from the given:
  - i. The Jungle Book
  - Ali Baba and Forty Thieves ii.
  - Snow White and Seven Dwarfs. iii.

c. Sachin Tendulkar is the best cricket player.

7. Write any one slogan based on Unit-1 'Animals World' of My English Reader Book on A4 size coloured sheet.

**Example-** i) Shoot us with cameras not gun ii) Save animals, Save environment.

- 8. Match the common nouns in column A with the proper noun in column B.

٠.	IVIACCII C	ne common nouns in commin in w	im the proper houn in cor	uiiii Di
		Column A	Column B	
	(i)	city	Ganga	
	(ii)	car	Mumbai	
	(iii)	country	Maruti	
	(iv)	river	Mahabharata	
	(v)	book	China	
9.		y the common and proper noun ied space:	n the given sentences and Common Noun	write them in the Proper Noun
a.	Himalay	as are the youngest mountains.		
b.	January	is the first month of the year.		

d.	Ramayana is the holy book of Hin	ndus.	

e. Tom and Jerry are the popular cartoon \_\_\_\_\_\_ \_\_\_\_

### 10. Find the plurals of the given words in the maze below:

Leaf, potato, octopus, sand, baby, cart, bench, snail, tooth, knife, sheep

B V E S S E L S

POTATOES

TCHNKIAW

ETMDRXVU

EOBABIES

T P C A R T S D

HUKNIVES

SSHEEPMN

BENCHESR

GSNAILSK



Note:- Prepare for U.T. Syllabus:- Eng Reader Book - pgs 1to 17


Eng. Practice Book - Unit:-1 &2

Application for sick leave.

# **Subject :- Science**

## 1. Collect and paste-

Collect the pictures of the things given in the box. Match the pictures with related sense organs and paste them near it.



Cotton, flower,, soap, rainbow, chocolates, ice, shapes, colours, ice-cream.

#### 2. FUN TIME WITH FAMILY-

Capture some beautiful moments with the camera when you visit to spend some time with your grandparents or relatives during this summer vacation. Make a collage of these pictures on the coloured A4 size sheet. Write interesting captions for the moments. A few examples are given below:







Picnic with cousins

my loving grandparents

my pets....my buddies

- **3.** Solve the puzzle with the help of the clues given below:
  - i) I am a red fruit used in making vegetables puree. T\_\_\_\_\_
  - ii) I am the king of fruits.

M\_\_\_\_\_

- iii) I am a vegetable that can be eaten both raw and cooked. O\_\_\_\_\_\_
- iv) I wear a crown and I am the king of vegetables. B\_\_\_\_\_
- v) Eating me every day, keeps the doctor away. A\_\_\_\_\_
- vi) I am a white oval ball full of proteins obtained from a hen. E\_\_\_\_\_

### 4. Project-

### i) Plant a tree and adopt it

Take seeds from the kitchen waste - papaya, lemon, mango etc. Sow them in the pot made of waste material and water them everyday during your vacations. Bring that pot in school after vacations. (Roll No.- 1 to 10)

### ii) Scrapbook Work

Collect and paste 10 different types of leaves in scrapbook. Also write their names. (Roll No.- 11 to 20)

Make paper bag with old newspaper and decorate it. (Roll No.- 21 to 30)

#### iv) Forest

Make a forest with dried leaves, sticks, flowers, animals mounted on a hard board, put a cellophane sheet on it to preserve it. (Roll No.- 31 to 42)

#### 5. Book Time -

- i) Read Lesson 1 to 3
- ii) Learn Part –A to E of Lesson 1 to 3.

Note:- U.T. Syllabus - Lesson -1 & 2 complete(Part A to E)

## **Subject:-Maths**

Q 1. Collect the phone numbers of five of your family members. Write down the last 4 digits of each mobile number. Now arrange them in ascending order and also write down the predecessor and Successor of each. Arrange the above information in the following manner-

S.No	mobile number	Last 4 digits of mobile number	ascending order	predecessor	Successor
1					
2					
3					
4					
5					

Q	2.	W	rite	in	expand	led	form:
---	----	---	------	----	--------	-----	-------

3006						
	3006	3006	3006	3006	3006	3006

b) 9387\_\_\_\_\_

c) 7264\_\_\_\_\_

Q 3. Write the greatest and the smallest number formed from the following digits without repeating any digit.

Digits	Smallest Number	Greatest Number
4, 3, 9 ,2	2349	9432
8, 3, 6		
9, 5, 7, 0		
1, 6, 9, 3		
5, 6, 1		

### Q 4. Fill in the blanks:

- a) 6000-2000 = \_\_\_\_\_
- b) The place value of 8 in 3876 is \_\_\_\_\_.
- c) \_\_\_\_\_is 100 more than 5280.
- d) \_\_\_\_\_ is the greatest 4 digit number.
- e) 5809 + 990 = \_\_\_\_\_.
- Q.5 Write the place and place value of the underlined digit.

Н	Т	0	Place	Place Value
4	<u>4</u>	7		
<u>6</u>	0	5		
2	8	<u>3</u>		
<u>7</u>	0	4		


- Q 6. Learn tables 2 to 15.
- Q 7. Do practice of sums of addition, subtraction &multiplication in separate note book daily.

## Q.8. Solve the following.

Н	Т	0		Н	T	0			Н	Т	0		Н	Т	0
5	7	3		8	8	4			7	4	6		3	5	3
3	4	9	+		2	7		+	1	0	8	+	5	6	2
							1								
							1					<b>-</b>			
Н	Т	0		Н	Т	0			Н	Т	0		Н	Т	0
H 6	T 8	O 0		H 2	T 9	O 7			H 4	T 7	O 9		H 7	T 9	0
			+		_			+		T 7 3		+		T 9	

Colour the picture according to the colour codes given with the answers above.

939	922	854	911	813	915	816	873
Yellow	Blue	Red	Pink	Green	Orange	Purple	Brown
Α	В	С	D	Е	F	G	Н



#### Q 9. Activity /Project Work:

a) Make a mini mathematics dictionary using waste paper or old greeting cards. Pick up 10 words used in Mathematics and write them down along with their meaning. (You may refer to your mathematics book)

Note:- U.T. Syllabus - Unit -1 & 2

#### **Subject:- SOCIAL SCIENCE**

- All the work is to be done in a separated scrapbook and decorate it beautifully.
- Learn question/answer, exercise & map-skill of chapter -1 to 3 done in the book & notebook.
- > 'READING NEWSPAPER IS AN EXCELLENT HABIT'

Look through some old newspaper & find out articles that talk about

'<u>SAVING OUR ENVIRONMENT'.</u> Find out what message the article is trying to give.

➤ Make charts of seasonal festivals and dances of the following states:

Roll no - 1 to 10 :- Punjab

11 to 20:- Rajasthan

21 to 30:- Haryana

31 to 40 :- Gujarat.

Note:- U.T. Syllabus - Unit -1 to 3 with Map-Skill

### **Subject:- HINDI**

### नोट -- गृहकार्य के लिए एक अलग से कॉपी बनाएं |

- > सप्ताह में दो स्लेख लिखें |
- 🕨 शब्दकोश निर्माण -- प्रतिदिन समाचार पत्र पढ़ें व प्रतिदिन दो नए शब्द लिखे |
- प्रकृति से संबंधित 5 जून पर्यावरण दिवस के अवसर पर अपनी पसंद का एक पौधा लगाइए | ग्रीष्म अवकाश में
   उसकी देखभाल करें |
- 🕨 पेड़ हमारे लिए किस प्रकार उपयोगी है पांच वाक्य लिखें |
- पर्यावरण दिवस पर A4 साइज शीट पर चित्र सहित स्लोगन लिखे।

> रचनात्मक कार्य -- भाषा माधुरी पेज नंबर 69 निर्देशानुसार छिलकों से खिलौना या मूर्ति बनाइए | (अनु क्रमांक 1 से 20 तक के विद्यार्थी )

(भाषा माधुरी ) पेज नंबर 74 दिए गए सामान का इस्तेमाल करके कुछ पशु-पक्षी बनाइए ( अनुक्रमांक 21 से 42 तक के विद्यार्थी )

🕨 कक्षा में करवाए गए समस्त कार्य की प्नरावृति कीजिए व प्रतिदिन एक पाठ पढ़ें |

नोट -- U.T. Syllabus- भाषा माधुरी का पाठ 1 से 3 भाषा अभ्यास का पाठ 1 से 3

## Subject: - N.S.

- पाठ-1 ईश्वर मिहमा याद करके लाएँ।
- > क्रियात्मक कार्य

आर्यसमाज के संबंधित भजन याद करें। (रोल0 न0 1-14)

अच्छे बच्चे के 10 गुण याद करें। (रोल0 न0 15–28)

परमात्मा के 11 नाम याद करें। (रोल0 न0 29-42)

- पाठ-1 से 5 तक दोहराई कार्य करें।
- आर्य समाज का सामान्य परिचय लिखकर लाएं।

नोट -- U.T. Syllabus- पाठ 1 से 3 पूर्ण अभ्यास सहित आर्य समाज का पहला नियम

# **Subject:- Art**

- ➤ Do Pg no. 1 to 10 in art file.
- > Make any craft item .

# **Subject:- Computer**

- ➤ Read lesson -1 and 2.
- > Complete pg 18 & 19 with help of your parents.
- ➤ Prepare a headgear with name and image of any one part of computer clearly visible on it.

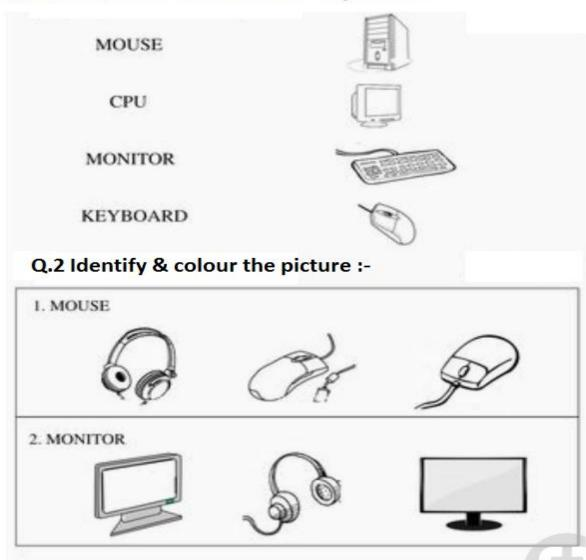
Keyboard - Roll no 1 to 11

Mouse - Roll no 12 to 22

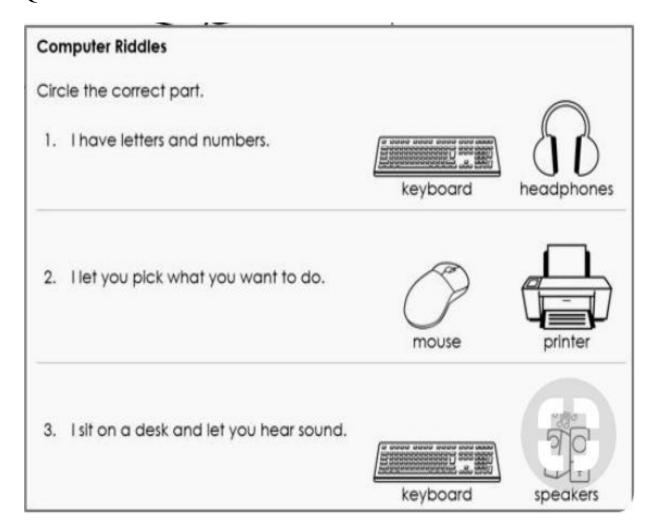
CPU - Roll no 23 to 33

Monitor - Roll no 34 to 44

### Q.1 Match the term to the correct picture:-



### Q.3 Riddles:-



# Subject:-G.K.

- Learn pages:- 1 to 19 (Kid Wiz)
- Collect the contact no. of Fire station, Police station, Doctor, Chemist and
  Hospital near your house. Note the numbers neatly on an A4 size sheet.
   After the checking, paste it at your home so that you can easily reach during
  any emergency.
- > Complete the worksheet:-

# Facts About Animals True or False

Write if the following statements are true or false:



